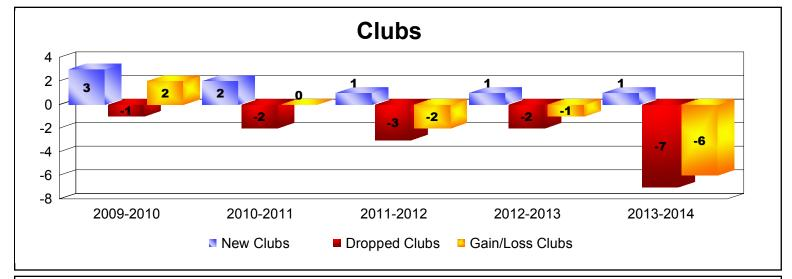
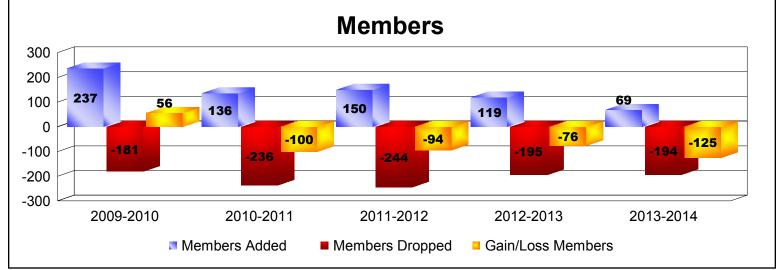
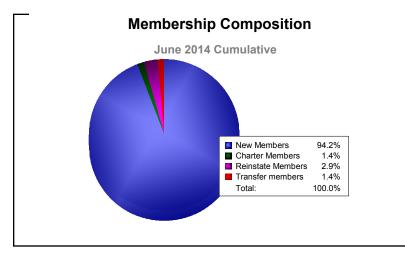
District 116 A

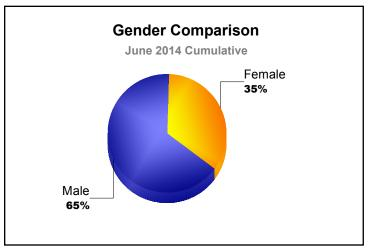
As of June 2014 Cumulative

Year	New Clubs	Dropped Clubs	Gain/ Loss Clubs	New Members	Charter Members	Reinstate Members	Transfer Members	Total Member Added	Total Members Dropped	Gain/ Loss Members
2009-2010	3	-1	2	143	85	4	5	237	-181	56
2010-2011	2	-2	0	86	40	8	2	136	-236	-100
2011-2012	1	-3	-2	110	20	3	17	150	-244	-94
2012-2013	1	-2	-1	81	23	10	5	119	-195	-76
2013-2014	1	-7	-6	65	1	2	1	69	-194	-125
Average	2	-3	-1	97	34	5	6	142	-210	-68









MBR0065 Page 1 of 1 9/2/2014 12:32:52PM